

HOME OF CHAMPION CHICKS AND POULTS



Toll Free 1-877-344-2442 Fax 780-349-6691 www.millerhatcheries.com customerservice@millerhatcheries.com



# **WW.MILLERHATCHERIES.COM**









The Faces of Miller Hatcheries:

S L Morantz, Max Weiner, a very young Howard Lutz and Howard and Debbie Lutz today; Candy Keshwani

To our fellow farmers of the poultry industry, big and small,

Miller Hatcheries, with over a 100 years of history, has turned another chapter in its book. Candy Keshwani, a dedicated hatchery president, farmer, and businesswomen, has passed the torch as she enters a new chapter of her life. Candy spent many years working actively in providing top-quality chicks for our customers. We are proud to announce Miller Hatcheries' is under new ownership. Candy will be part of the changeover to ensure a seamless transition for both our dedicated staff and our highly valued customers.

I am Jeffery Kamlah of Didsbury, Alberta. I own and operate a Broiler Breeder farm and Broiler farm with my wife and 3 young sons. We are excited for this amazing opportunity for Kamlah Farms to pair up with Miller Hatcheries and to provide a long term supply of chicks to the poultry industry in Canada. I have served on multiple boards and commissions across the province of Alberta, and on a national level. The Canadian Poultry Industry is facing the worst ever Avian Influenza outbreak in history. Avian Influenza has put all hatcheries in desperate need for eggs as many farms in the broiler breeder industry have been affected. At Miller Hatcheries we are proud to say that with a relationship with Kamlah Farms, not only will we have a steady supply of eggs, but we will also have a closed door supply. I have been working over the past 4 years with Dr. Teryn Girard with Prairie Swine and Poultry. Along with her hard work, we have implemented more extensive biosecurity and improved flock health programs at Kamlah Farms. Healthy breeders make healthy eggs, and healthy eggs make strong healthy chicks! We will continue to ensure our customers have the highest quality chicks available in the market place.

Miller Hatcheries will also continue to offer exceptional egg layer chicks and turkeys to meet your demands. We have also secured a local source of Western Rustics, and in doing so, do not expect supply issues that we experienced in 2022.

In conclusion, Miller Hatcheries wishes Candy a successful future, and everyone a profitable 2023. You can continue to count on us to supply you with the quality chicks you have come to expect from Miller Hatcheries.

Sincerely,

Jeffery Kamlah



## PREPARING YOUR BROODER ROOM

BEFORE YOUR CHICKS ARRIVE:\* At least a week before your chicks arrive, not the night before, prepare your coop. Thoroughly clean and disinfect your brooder area from top to bottom. We recommend VIRKON for disinfecting. Be sure to include all the equipment, walls, ceiling and floor. Allow the area to dry completely to avoid mold.

- \*Clean thoroughly & disinfect all feeders, waterers and brooder lamps.
- \*Use an absorbent bedding like shavings, poultry peat moss or straw. At least 4 inches packed down -NOT newspaper! Make the surface as level as possible especially for turkeys who may fall into a dip and not be able to right themselves.
- \*At least 24 hours before the chicks arrive, the area should be pre-warmed and temperatures checked at chick height. Check for cold spots and drafts and be sure the area surrounding your brooder is also warm around 75° F/24° C. Put out the feed. Hold off on putting the water out until just before the chicks arrive; the water needs to be cold so the chicks do not climb into it.
- \*Eliminate drafts by repairing windows and doors. Plastic is no substitute for insulation! Do not seal off all air flow either. Good ventilation is essential for a dry brooder house and healthy chicks!
- \*Carbon dioxide and ammonia, if present in the house, tend to sink to the floor, displacing oxygen. This low oxygen level at the floor may ultimately result in long term health problems such as ascites.
- \*Check that all your equipment is ready & working. Night time lows can be deceiving, using a hi-low thermometer will eliminate a lot of heartache by enabling you to check the night time temperatures.
- \*Feed and water must be within the comfort zone of the chicks and available for the chicks at all times. Clean waterers frequently and place them on slatted or wire platforms so birds will be kept away from the wet floor. A good crumble, not pellets or mash, will encourage uniform distribution of nutrients and give the chicks a good start. If you are adding anything to their water be sure to mix it fresh daily.
- \*When your chicks arrive they need to stay close to the heater so use corrugated cardboard or an 18" plywood wall to keep them restricted. Make sure your corners are rounded off so they cannot pile into them.
- \*Maintain a temperature of 95° F/35° C for turkeys: chicks should start at 90° F/32° C, furthest from the heat source, for the first week reducing by 5°F a week until 70°F is reached.
- \*When your chicks arrive, the first 2 hours are critical. They need to recover and adjust to their surroundings. It is after this settling in time that you should reassess their environment.
- \*Watch closely to see if the chicks are (a)too cold, crowding under the brooder; or (b) too hot, staying on the outside wall away from the heat source. (c) Overheated, standing with their wings out like propellers or even lying down gurgling or with bubbles coming out of their mouths.
- \*If infra-red heat lamps are used, raise the lamps when chicks appear to be too warm. Normally lamps should be set 18 inches high the first week and should be raised approximately three inches each week, providing they remain comfortable.
- \*Keep litter dry. This is important to prevent Coccidiosis and other diseases. Remove only wet spots to minimize disturbance of mold and bacteria from the litter into the air.
- \*Feed 20% to 23% protein chick starter for 3 weeks for broilers, 8 weeks for lavers, Turkeys should get a 25% turkey starter for 8 weeks, Then change to a 16% to 20% protein grower. This can be mash or crumbles. During the growing period, unvaccinated chicks should have a coccidiostat in the feed. If mixing your own feed, be sure to use a poultry supplement concentrate. Do not dilute a complete feed.

#### **TEMPERATURE - TEMPERATURE - TEMPERATURE** CHILLING IN THE FIRST 48 HOURS OF BROODING:

Chicks do not have the ability to control their body temperature completely until they are 2 weeks old.

Floor temperature and insulation will mean more to the chicks during this time than the air temperature. The chicks need at least 3 - 4 inches of FLUFFY DRY litter to provide protection from the cold floor.

To maximize immunity, performance and livability, the barn floor temperature should be 90°-92° F/32°-34° C for chicks and 95°-100° F/35°-38° C for turkeys. This will create a comfort zone for the chicks and turkeys. The feeders and waterers should also be in this comfort zone. A cold chick will huddle for warmth, & in so doing, will not eat and drink. This will result in heavy losses due to starving out at around 4 days tapering off at 7 days. Continued losses throughout the growing period suggest that it is as a result from chilling at some point of the growing period. If your chicks appear chilled on arrival, keep them under a lamp in the house until they have fully recovered. In order to maintain body temperature, add and adjust heat lamps accordingly! Consistent heat, food, water and good quality air will result in consistent growth. The use of antibiotics in the water may be appropriate for chilled chicks to assist in recovery and to prevent long term effects-speak to your veterinarian. Be sure to read all expiry dates & withdrawal times on any medications or vitamins.

# **MILLERS CORNISH GIANTS**

- This is the bird that can give you almost 1 lb of gain for 2 lbs of feed
- While the hens gain rapid breast meat, the roosters gain bone structure first and then fill out. Both provide good, even, high quality meat.
- -These birds have been bred for the table. They are not recommended as a layer. Grow up to 2000/year in Alberta without quota and you have the potential of a good return on your investment.


## **Recommended Feeding**

Day 1 to week 3, 20-23% Protein Chick Starter (medicated unless you have had your birds vaccinated against Coccidiosis.)

Week 3 onwards, 16-18% Chick Grower. Mix starter and grower gradually over a week.

You may put them on finisher or a homemade chop for the last 2 weeks before processing. Be sure they do not receive any medication for the 2 weeks prior to processing.

Note: Meat birds cannot attain proper weights on a diet solely consisting of farm grains and scraps. Always add protein supplement to farm grains or feed a recommended complete feed.



# MILLERS CORNISH GIANT PULLETS

- Excellent feed conversion • Higher white meat yield • More profitable
- Have the best of both worlds.
- Raise birds that are bred for meat and still finish anywhere from 4 pounds and up.
- Less problems than unsexed Cornish Giants
- Well developed breast meat
- Excellent even growth
- Best for fryers
- Cornish Giant pullets are becoming the choice of more and more family farm producers each year.

#### \*USE CORNISH GIANT PULLETS FOR CORNISH GAME HENS AND **BUTCHER AT 4 WEEKS!**



Quantities       100         Mixed Sex each       \$305.00         Pullets each       \$365.00         \$3.65		50	25	
		\$157.50 \$3.15	\$82.50 \$3.30	
		\$187.50 \$3.75	\$97.50 \$3.90	
Cockerels each	\$335.00 \$3.35	\$172.50 \$3.45	\$90.00 \$3.60	

Orders of under 25 birds of one breed/sex add \$1.00 per bird

# **MILLERS WESTERN RUSTICS**

# GREAT ALTERNATIVE TO THE CORNISH ROCK GIANT. **NEW CROSS! SAME GREAT PERFORMANCE!**



- Rustic is a far hardier breed compared to an industrial Broiler.
- Yellow skin, tasty meat.
- Nice barred red plumage.
- Strong yellow legs.
- Well-adapted to barnyard farming conditions.
- More resistant to disease.
- Average live weight at 9 weeks 5.5 lbs. and at 12 weeks 7-8 lbs.

# **LOCALLY SOURCED AVAILABLE ALL SEASON!**





Quantities	100	50	25
Mixed Sex	\$485.00	\$247.50	\$127.50
each	\$4.85	\$4.95	\$5.10

Add \$1.00 per chick for orders under 25

Information available at WWW.MILLERHATCHERIES.COM. Order now!

#### STARTED CHICKS AND POULTS

#### AVAILABLE FOR PICKUP ONLY AT WESTLOCK LOCATION. WE CANNOT SHIP STARTED BIRDS.

- For people who may not have the proper facilities to raise chicks and turkey poults, we are pleased to brood. Our brooder rooms are ventilated and heated to the proper temperatures.
- We are equipped with special battery brooders that have auxiliary electric heaters to do the job properly.
- For brooding baby chicks the cost is 22¢ per day per chick.
- For brooding turkey poults the cost is 22¢ per poult per day. MIN 10 DAYS.
- Minimum brooding charge is \$22 per order

# **MILLERS BROWN / WHITE LEGHORNS**



## MILLERS BROWN LEGHORNS

- Top Quality Brown Egg Layer-Hybrid.
- Capable of producing approximately 320 eggs per 52 weeks of production.
- Very calm & docile layers that produce large rich brown, strong shelled eggs.
- Hens are red and roosters are mostly white to buff in colour.
- Hens will reach 4 lbs live weight. Cockerels 5½ lbs live weight.
- Roosters are a good alternative as a meat bird. To avoid tough meat, butcher at 16 weeks (before maturity).
- For best results feed chick starter for 8 full weeks and then grower until the first egg!

Quantities	100	50	25	
Mixed Sex each	, , , , , , , , , , , , , , , , , , , ,		\$86.50 \$3.46	
Pullets	\$433.00	\$221.50	\$114.50	
each	\$4.33	\$4.43	\$4.58	
Cockerels	\$221.00	\$115.50	\$61.50	
each	\$2.21	\$2.31	\$2.46	

Orders of under 25 birds of one breed/sex add \$1.00 per bird

# MILLERS WHITE LEGHORNS

- North America's most popular white egg layer-Hybrid.
- Produces large white eggs.
- Unsurpassed eggshell quality.
- Excellent rate of production for cage or floor birds.
- The best feed conversion in the industry.
- Quiet temperament even though they are a leghorn!



- Cuen
Hybrids
require 18%
ayer ration to
aintain vigor &
avoid picking,

Quantities 100 50 25 \$132.50 \$70.00 Mixed Sex \$255.00 \$2.55 \$2.80 \$2.65 each **Pullets** \$408.00 \$209.00 \$108.25 \$4.33 each \$4.18 \$4.08 \$114.00 \$62.00 \$34.75 Cockerels \$1.39 each \$1.24 \$1.14

egg eating and cannibalism

Marek's vaccination is recommended for ALL layers Coccidiosis vaccine is recommended for the organic farmer

Note: In Alberta you may have up to 300 layers without quota. Check your province for your allowance!

Additional charges may apply if confirmed order is changed or cancelled

#### **DUAL PURPOSE**



MILLER'S RED SUSSEX CROSS

A heavy breed cross resulting in hybrid vigor, early maturity, good egg production and a large body size.

- Produces lighter brown eggs of medium size.
- The cockerel will look like a Columbian Rock with a slight tinge of red in the feathers, while the hen will look like a Rhode Island Red. Very quiet pleasant hens.
- You can expect that the cockerel will weigh over 6½ lbs. and the hen 5½ lbs.
- Butcher before reaching maturity (16 wks) to avoid tough meat.
- You will really enjoy a flock of MILLER'S RED SUSSEX CROSS; They are docile, easily maintained, hardy and pleasant natured!

All weights indicated are approximate live weight!

Quantities	100	50	25	
Mixed	\$351.00	\$180.50	\$94.00	
each	\$3.51	\$3.61	\$3.76	
Pullets	\$473.00	\$241.50	\$124.50	
each	\$4.73	\$4.83	\$4.98	
Cockerels	\$241.00	\$125.50	\$66.50	
each	\$2.41	\$2.51	\$2.66	

Orders of under 25 birds of one breed/sex add \$1.00 per bird

# Hens used for breeding should receive a healthy diet!

#### MILLERS RED ROCK CROSS

is produced by combining Barred Rock hens with Rhode Island Red cockerels.

- We know you will be pleased with the hybrid vigor, early maturity, high egg production and heavy body size.
- The pullets should weigh 5½ lbs and the cockerels 6½ lbs live weight. Butcher before maturity!
- These birds can be aggressive with other breeds.
- Mature hens are black with a reddish gold neck. Roosters are similar to Barred Rocks. Pullet day old chicks are solid black, while the cockerel chicks are black with a white spot on their head.
- Good Layers of light brown medium sized eggs.
- All layers should receive 8 weeks of starter; followed by grower until the first eggs, then switched to layer ration.
- Homemade rations must contain poultry supplement.

Quantities	100	50	25	
Mixed	\$351.00	\$180.50	\$94.00	
each	\$3.51	\$3.61	\$3.76	
Pullets	\$473.00	\$241.50	\$124.50	
each	\$4.73	\$4.83	\$4.98	
Cockerels	\$241.00	\$125.50	\$66.50	
each	\$2.41	\$2.51	\$2.66	



## HERITAGE BREEDS

# BARRED PLYMOUTH ROCK

Plymouth Rock was first shown in Boston in 1849, but was then not seen for another twenty years and was later added to the Standard of Excellence of the American Poultry Association in 1874. The barred plumage pattern was the original one; other colours were later added.

Because of its many good qualities - tasty meat, good egg production, resistance to cold, early feathering, easy management, good sitting - the Plymouth Rock became the most widespread chicken breed in the United States until the time of World War II, followed by the introduction of industrial poultry farming and the hybrid broiler when it lost popularity. The breed is said to be in recovery, numbering about 24,000 Barred Plymouth Rock worldwide.



DO YOUR PART IN MAINTAINING THESE **HERITAGE BREEDS!** 

**CAPABLE OF 300 EGGS IN 52 WEEKS OF LAY!** 

# COLUMBIAN ROCK

This is the heaviest of the dual purpose breeds and has been around for over 90 years. It now holds the distinction of being one of the hardiest breeds to be found. These birds have a beautiful colour pattern. They are a good producer of quality brown eggs, a very quiet and docile bird in the laying pen, and good for the yard. Heavier than hybrids, live weight will be approximately 4 lbs. at 19 weeks and close to 6 lbs. at end of lay for females. Males are approximately 1½ lbs. heavier.

Quantities	100	50	25	
Mixed each	\$427.00	\$218.50	\$113.00	
	\$4.27	\$4.37	\$4.52	
Pullets each	\$573.00	\$291.50	\$149.50	
	\$5.73	\$5.83	\$5.98	
Cockerels	\$292.00	\$151.00	\$79.25	
each	\$2.92	\$3.02	\$3.17	

Orders of under 25 birds of one breed/sex add \$1.00 per bird

YOU MAY ORDER THESE **BREEDS STRAIGHT RUN. PULLETS OR COCKERELS** 

# **RHODE ISLAND RED**

This beautiful rich brown coloured bird is a fabulous addition to your farmyard for both meat and eggs. The Rhode Island Red is extremely docile and a good dual purpose breed. The hens are hardy, and will lay well throughout the winter a good number of dark brown eggs. The roosters make for excellent eating, well flavored non-fatty meat!



## HERITAGE BREEDS

#### **DUAL PURPOSE & HERITAGE ASSORTMENT**

Dual purpose chicks that have not been sold breed specific will be combined for packages. These will be compiled of one or more of the 5 dual purpose & heritage breeds!

Quantities	100	50	25	
Mixed	\$311.00	\$160.50	\$84.00	
each	\$3.11	\$3.21	\$3.36	
Pullets	\$433.00	\$221.50	\$114.50	
each	\$4.33	\$4.43	\$4.58	
Cockerels each	\$201.00	\$105.50	\$56.50	
	\$2.01	\$2.11	\$2.26	

## MINIMUM ORDER FOR DUAL PURPOSE PACKAGE IS 25 CHICKS!

#### BREED CHOICE NOT AVAILABLE FOR THIS PACKAGE

# ORDER ONLINE WWW.MILLERHATCHERIES.COM



Guaranteed 85% accuracy on sexing!

MAREK'S VACCINATION - is recommended for ALL laying hens. Marek's disease (MD) is an economically significant neoplastic disease of poultry. MD almost devastated the poultry industry in the 1960s but the disease was brought under control after Marek's disease herpes virus (MDV) was identified and vaccines were developed. An ounce of prevention!...there is no treatment for Marek's disease.

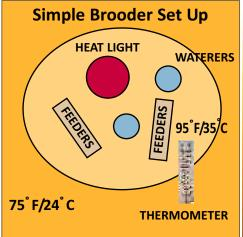
COCCIDIOSIS VACCINE - is an effective alternative to anticoccidal drugs. This one-time vaccination delivers protective immunity throughout the life of the bird, improving uniformity and feed conversion.

NOTE: Immucox is an alternative to medicated starter. If you should accidentally feed medicated starter in the first 4 weeks, do not stop as the anticoccidial drug in the feed will have killed the vaccine. Also, for the vaccine to be effective, chicks must have access to their droppings.

You can also find useful information and resources online at: alberta.ca/keeping-your-flock-healthy.aspx

#### How do the chicks survive in transit?

The remarkable egg yolk supplied by Mother Nature is absorbed by the chick just before it hatches, supplying it with enough nutrition to go up to 72 hours without food or water. This enables us to ship chicks safely with 100% live arrival guaranteed (excludes extras). With the addition of an electrolyte jelly, we are successfully able to ship to almost any point in Alberta, B.C., Saskatchewan & some of Manitoba, through the post office. If you do not have a chick agent in your area, we can ship direct to you, do not hesitate to give us a call. Some areas are more difficult to reach: we will do our best to ship chicks to a town as close to you as possible, safely and at a very reasonable rate. If you have any questions on delivery, give us a call at 1-877-344-2442.



#### ARE YOU READY FOR YOUR CHICKS TO ARRIVE

- A) Make a corrugated cardboard ring approximately 6 8 feet in diameter.
- B) Pack at least 4" of dry bedding in and around the circle.
- C) Add heat lamp just off center, 2 feeders and 2 waterers for 50-100 chicks
- D) Place thermometer furthest from heater that chicks can reach at chick height. Temperature should be 90° - 95° F/32° - 35° C. Allow 0.5 square foot per chick.



# MILLERS HEAVY WHITE TURKEYS & ORLOPP BRONZE TURKEYS



In Alberta you may raise up to 300 turkeys in a year without quota. It is necessary to fill out a registration form if you wish to grow more than 90 in Alberta. In British Columbia a permit is required to raise more than 50. The limit in Saskatchewan is 99.

#### MILLERS HEAVY WHITE TURKEYS

This white-feathered bird grows to an exceptional size and has superb flavorful meat with top feed conversion. Excellent return on your investment. Buy with confidence – you are getting really good value for your money. Raise as many as you can - fill up your freezer. Turkeys are harder to get started than chicks, call us if you need advice – we will be pleased to help.

Keeping them warm enough for the first 2 weeks is paramount & any chilling goes straight to the joints!

Hens at 20 weeks should weigh 20 lbs. and over. Toms at 24 weeks should weigh 40 lbs. and over.

This hybrid is fast growing and easy to clean. Excellent value for your dollar!



Coccidiosis Vaccine sprayed on for just 22c per poult (Min. \$22.00)

**Quantities each** 

White

#### TURKEYS SOLD AS MIXED SEX ONLY

NOTE: We cannot guarantee orders of less than 10 turkeys. 10 turkeys can be shipped with chicks to make a minimum of 25 total in the same box or 20 turkeys shipped on their own.

WE CANNOT SHIP STARTED BIRDS, BROOD ORDERS WILL BE ACCEPTED FOR PICKUP IN WESTLOCK ONLY. 10 days brooding available!

25-49

\$8.29

\$12.18





1-9

\$11.79

\$15.78

10-24

\$8.79

\$12.78

# THE ORLOPP BRONZE **TURKEY**

50-99

\$8.04

\$11.93

100+

\$7.84

\$11.73

Taste the difference! These striking birds have a unique flavor, absolutely delicious!

A premium broad breasted turkey, their feed conversion is very good reaching weights of up to 23 lbs for Hens and up to 40 lbs for Toms at 20 weeks.

#### **HATCHING EGGS:**

Are available from the hatchery and may be shipped only if accompanied by chicks for safe handling: Extra \$9.50 / dozen for freight.

#### **CHICKEN EGGS:**

Cornish Giants, White Leghorn, Miller Brown, Rhode Island Red, Red Rock Cross, Red Sussex Cross or a "School Mix" - \$29 / dozen.

TURKEY EGGS: Orlopp Bronze - \$79 / dozen & White Turkey - \$56 / dozen

We provide you with the same eggs that we hatch in our hatchery. Due to the impact of holding and incubation conditions, there is no guarantee on hatching eggs.



#### **PRE-INCUBATED EGGS**

Bring nature to the classroom with pre-incubated eggs that are 2-3 days from hatching. These are white leghorn eggs that have been candled for fertility and are from breeders tested negative for Salmonella EnterItidis.

Pick up in Westlock and Edmonton only. \$44/dozen

#### THINGS TO NOTE:

- Orders for shipping must have a minimum of 25 chicks (for warmth) or 20 Turkeys or 25 if the 2 are combined.
- We recommend Marek's vaccination for all layers.
- Coccidiosis vaccine is recommended if you do not wish to feed medicated feed (i.e.containing an anticoccidial medication). Be sure you can purchase un-medicated feed locally.
- 35 chicks is a difficult number to ship! We recommend 25/30/40 or more. This is a warmth issue!
- Additional charges may apply if a confirmed order is changed or cancelled.
- Should we offer to ship your birds earlier due to a surplus, be sure you are ready before you accept a change.
- Shipments by air are charged actual cost plus \$25 for handling. Air cost is usually around the \$100 minimum varying with airline and distance. We ship Canada wide provided the chicks can arrive in a timely manner.

#### TO PREVENT THE SPREAD OF DISEASE we suggest the following precautions

- Biosecurity is essential to control diseases such as I.L.T.(Infectious Laryngotracheitis). The essential elements of biosecurity include the following:
- Maintain clear separation between different animals and age of flocks. Between flocks change into dedicated boots and coveralls.
- Preferably do not allow other people to enter your barns. If people must enter your barns, they should use boots and coveralls that you provide, or be able to assure you that they have not been on another poultry farm for the past two weeks.
- Use disinfectant boot dip to help control disease. Change the dip frequently (daily). Remember disinfectant will only work if all organic matter is removed first.
- Do not visit other poultry operations unless necessary. Shower, change your clothes and disinfect your boots and clothing before using them in your own barns.
- Limit vehicle traffic on your farm site to reduce the chances of contaminants that you may track into your barns.
- Dispose of dead birds appropriately and avoid scavenging. Consult the Disposal of Dead Animals Regulation for complete information.
- Perform thorough cleaning and disinfection between flocks. The ILT virus can survive for a long time in a carcass, especially if the carcass is frozen. The virus dies quickly when exposed to sunlight or disinfectants. Virocid is a proven disinfectant against ILT.
- Rodent control is essential as they can bring and spread disease.

#### **KEEP YOURSELF AND YOUR FAMILY SAFE**

- Did you know that even healthy birds, their eggs, and meat can all be sources of bacteria that can make you sick? With some basic hygiene and handling practices, you and your family can care for your birds safely.
- All live poultry can carry harmful bacteria. These bacteria can spread to you from a bird, its droppings, or anywhere the bird or its droppings have been – including children's toys and equipment.
- Children under 5, the elderly, and people with weakened immune systems are more at risk. They should avoid contact with live poultry as much as possible.

#### TIPS FOR SAFE HANDLING OF CHICKS AND LIVE POULTRY


- Wash your hands with soap and water right after touching your birds or anywhere they've been. Use hand sanitizer until you have access to soap and water.
- Adults should help children wash hands.
- Don't nuzzle or kiss your birds. Don't touch your face or eat or drink around live poultry.
- Keep your birds, as well as equipment used when caring for birds, outside your living space. This includes any clothing or footwear.
- Purchase your chicks from a registered, health-monitored hatchery.

# BROODING EQUIPMENT



BROODER GUARD: Gives chicks and poults room to exercise but confines them to brooding area. Stops drafts, crowding and piling. Confined area is easily enlarged. (1235) 35' long, 12" high, each \$15.60 (1835) 35' long, 18" high, each \$19.30





4 LAMP BROODER -Supplies enough heat for 325 chicks or 250 poults. 2 stage thermostatic control turns heat bulbs on/off in stages to distribute even heat at chick level

Brower (208-CB) \$251.50 Kuhl (208-C) \$149.60





SINGLE LAMP BROODER (HL-A8) bulb not included. Each \$42.10

SINGLE LAMP BROODER (HL-SA8) with Hi/Low Switch. Each \$54.90

**RED BULBS** R40/10/2. (2/pkg) Each \$27.50



#### **BEDDING:**

At least 4" of packed straw or shavings. Be sure it is prewarmed in the brooder area. Straw is not recommended for turkeys.

#### AMBIENT HEAT:

It is often overlooked that the temperature under the heat lamps can be nice and toasty but if the surrounding area is not sufficiently warmed the temperature will (1) drop at night when you are not there to see it and (2) not allow the birds to sufficiently move around. If they spend all their time under the heat lamps to stay warm then they are not moving around finding feed and water. Have a back up heater; keep the surrounding area at 75°F or warmer. The area the chicks are occupying should not be below 85° - 95° F depending what you are starting. Measure the temperature at the furthest point from the heat source the chicks can go and at chick height!



BROODER THERMOMETER

Extra heavy flanged metal back, white enamel, non-mercury (614) Each \$12.00

Available at half price with the purchase of baby chicks!



#### **NATURAL GAS AND PROPANE BROODER:**

Burner is designed to save fuel. Designed to produce heat more efficiently with less gas consumption, due to the unique 2-point infrared heating unit. Infrared rays are produced at the ribbon burner and ceramic and become heat only on contact with chicks, litter or equipment. CGA approved. 1000 chick capacity. Galvanized 34" canopy, one piece lifetime ceramic, stainless steel burner. Available in Propane (47JLS) or Natural Gas (47JNS). Each **\$563.80** 



CHICK AND QUAIL BROODER: An electric brooder for baby poultry or quail. Capacity 125 day-old chicks and up to 50 four week olds. Quail capacity-100 to fourth week. Use in any building where temperature does not fall below 60°F. Sliding poly mesh door panels on front and one side. Includes 3 litre poly bottle drinker and 580 cubic inch poly capacity feeder. Both feeder and drinker fill from outside. Brooder has 1/2" PVC coated wire floor. Dropping pan easily removed for cleaning. Thermostatic control, 500 watts. Overall size 32"W x 38"L x 12"H. 110V ac only.

**GQF Brooder** as shown (0534) **\$465.30** 

# WATERING EQUIPMENT



No. CFD-4112 \$2.40

#### THE LITTLE GIANT FOUNTAINS

Will work on pressure or gravity systems. Bowl is hard, durable plastic. Only one type of valve is needed for pressure or gravity. Bowls may be interchanged. 3 bowl sizes to choose from. Suitable for chicks, turkeys, poults, ducks and geese.

- 1 POULTRY FOUNTAIN Large 6½" plastic bowl. Recommended for all poultry. (2500) \$48.50
- 2 BABY CHICK FOUNTAIN You can start your baby chicks and turkey poults the first day. This bowl can be used throughout the growing period. (2525) **\$48.90**
- 3 KING SIZE FOUNTAIN Recommended for large birds, ducks, and geese. (2550) \$60.80

#### **FOUNT BRACKETS:**

- WALL BRACKET (2500-BKT) \$23.00 FREE STANDING BRACKET (2500-Stand) \$29.10
- 6 USED DRINKING CUPS (Various kinds) (4085) \$4.00

#### **PLASTIC FOUNTS**

1 litre for 15 chicks, 1 gallon screw base for 50 chicks, 1 gallon wide base for 60 chicks. The wide base is easy to stack and

	7	8	9
Jar	\$2.80	\$5.10	\$4.50
Base	\$2.50	\$5.10	\$5.20
Quail Base	\$2.50	\$6.80	

#### 10 POP BOTTLE FOUNT (PBF) \$3.30

#### 11 POULTRY NIPPLES

(Package of 4) Simply screw into the base of a bucket and you have a hanging waterer! (PPWN-4) \$11.30

#### 12 DOUBLE WALL CONE TOP GALVANIZED FOUNTAINS

Double wall founts are supplied in 2, 3, 5 and 8 gallon sizes brass spring valve. Vacuum principle, curled edges for rigidity. Suitable for use with day old chicks or poults, and can be used for adult birds.

\$40.40 \$53.50 2 Gallon - 150 chick size (D-22) 3 Gallon - 225 chick size (D-23) 5 Gallon - 375 chick size (D-25) \$62.60 8 Gallon - 500 chick size (D-28) \$78.20

#### 13 PLASTIC 3.5 GALLON FOUNT

Easy to use. Just fill the bucket from any water source, place the plastic base over the bucket and flip fount into an upright position. Easy to clean, can't rust. Needs a strong arm to turn.

3.5 Gallon - Pail Only (3PP) \$9.40 Base Only 3 & 5 (35PB) \$29.00

#### **GALLON POLY FOUNT**

Features top fill, a handy valve closure for filling and an easy to clean trough.

7 Gallon Poly Fount (7GF) \$84.90 5 Gallon Poly Fount (5GF) \$73.80 3 Gallon Poly Fount (3GF) \$65.00

PRESSURE REGULATOR - 0-10 lbs. (PR-200) \$98.70 15

# **HANGING WATERERS:**

Chicken Plasson (MK-111) \$145.60 Turkey Plasson (PLA-TD) \$174.10

GST AND FREIGHT EXTRA - PRICES SUBJECT TO CHANGE WITHOUT NOTICE -RESTOCKING CHARGE 25%

# **FEEDING EQUIPMENT**

#### **GALVANIZED FEEDERS:**

Round Baby Chick Feeder (RBCF) Each	\$4.50
20" plastic Flip Top Feeder (FT-20) Each	\$8.90
12" Slide Top Feeder (SO-12-S) Each	\$6.10
18" Slide Top Feeder, not shown (SO-18-S) Each	\$7.90
24" with reel, holds 3 lbs. feed, 50 chicks. (SO-24) Each	\$10.80
36" with reel, holds 5 lbs. feed, 75 chicks. (SO-36) Each	\$33.50
48" with reel, holds 7 lbs. feed, 100 chicks, not shown (SO-48) Each	\$34.60











**FEEDER BASE:** (806) **\$6.00** 

# 16 lb / 30 lb FEED TUBE & PAN:

These plastic tubes are easy to maintain as well as having adjustable depths to minimize your feed loss as they grow.

16 lbs. 30-40 birds.	(16-PF)	\$35.20
	(30-PF)	

FEED SCOOP: Galvanized scoop. (6-Q) **\$24.60** 

#### **GALVANIZED HANGING FEEDERS:**

These feeders are designed for easy flow adjustment. Each barrel is taper-assembled and double-seam sealed to nest for shipping or storing. The heavy die-formed pan has a rolled feed-saver lip. Plastic covers are available. A feed cover is an excellent preventative of feed contamination.

30 lbs. 35 Hens, 45 Broilers & 35 Turkeys. (25HF) ..... \$49.20 50 lbs. 40 Hens, 50 Broilers & 40 Turkeys. (50HF) ..... \$56.70

Don't confuse your birds! It is important to keep your feeders & waterers in the same place for the first few days especially for turkeys!

After throughly cleaning your barn with the help of a detergent, disinfect by fogging with Virocid!







#### **MEDICATIONS & DISINFECTANTS:**

**POUL-VITE:** A water soluble vitamin powder containing biotin. It is indicated for use in poultry to give chicks and poults a head start (first 4 days), and to supplement chickens and turkeys in cases of reduced food intake. This will supply a good supplementary source of vitamins. 100g. (PVITE100G) \$7.00

**ELECTROLYTES PLUS:** A water soluble multi-vitamin and electrolyte mixture for livestock that can help in stimulating appetite during periods of stressful conditions. 400g. (ELP-400G) \$20.90

LIQUID VITAMIN A-D-E: Concentrated liquid contains fat soluble Vitamins A, D3 and E in a unique water soluble liquid ensuring a uniform dose delivery in the drinking water. 425ml. (ADE425) \$38.20

VIRKON: 50g. package - mix to 5 litres water. (VK-50) \$7.60 5kg. (VK-5) **\$267.60** 

VIROCID: Highly concentrated, broad spectrum disinfectant. Noncorrosive (5 Litre) each (VIR-5) \$192.90





**FOGMASTER TRI-JET: 120v** (FM-620810) \$628.40



# BACKYARD TO BARNYARD.

# WE'RE YOUR POULTRY DESTINATION.

No matter where you keep your flock, we're here to lend a hand with the chicks, supplies, and helpful advice you need.





Visit UFA.com/Poultry and learn more, or shop online.

# PROCESSING EQUIPMENT

1





2







#### 1 KILLING CONES

Made from 26 gauge galvanized steel. A very practical item for restraint at slaughter, made in two sizes: Prevents bruising of wings when birds are prepared for dressing.

For grown fowl. (D-72) \$39.80 (D-73) \$67.70 For turkeys.

#### 2 POULTRY PLUCKER KIT

Make your own poultry plucker. We will supply you with the component part kit. Includes 7" diameter steel drum, 28 rubber fingers, shaft and bearings, 2 pulleys and V-belt. Build your own cabinet. (PP-K) \$297.50

Poultry plucker motor only. (PP-M) \$239.90 Buy motor with kit & price of the motor will be \$224.90

FARM DUTY USED MOTOR - 1/2 HORSE POWER \$120.00

#### 3 POULTRY PLUCKING FINGERS

Heavy duty rubber fingers do the best job possible.

3" plucking finger. (PPF-3) \$2.30 5" plucking finger. (PPF-5) \$2.30

#### 4 POULTRY KILLING KNIFE

Overall length 7½", blade length 3½", point is sharp on both sides. Ideal for skinning. (KK-128) \$39.10

#### 5 FEATHER-OFF

A special compound developed to aid in removing the feathers of chickens, fowl, ducks, geese, turkeys and game birds. 340g. (F-12) **\$7.40** 

# 6 LUNG REMOVER:

Turkey (T-LUNG) \$95.20 Chicken (M-LUNG) \$84.40







#### THE FEATHERMAN PRO PLUCKER:

Simply scald chickens, then drop 4 or 5 birds into the tub. In 20 seconds The goal: No pin feathers. Period! The Featherman Scalder or less the birds will be picked clean. No pin feathers, no backache. Capacity: 50 pounds of birds, optimum 30 pounds, Tub diameter: 22 that perfect scald. Made of 16 gauge stainless steel with a inches, Height: 33 inches, Footprint: 25 x 28 inches, Weight: 125 lbs. 100,000 BTU propane burner, temperature control within Motor: 1 hp 115 Volts. Made in USA.

Chicken Plucker (PRO-P) ......... \$3,374.00 Turkey Plucker (PRO-T) ...... \$4,370.90 Dunker Shackles (PRO-DS) ...... \$887.50


These units make butchering day a breeze! Producing pin free smooth **finish in seconds per bird.** These are exceptional tools for the serious enthusiast. Miscellaneous parts may be special ordered at your request.

#### THE FEATHERMAN SCALDER

holds a constant water temperature to help you achieve a five degree range, and sized for four birds at a time (40 gallon), the Featherman Scalder delivers maximum performance at a minimum price. Drain valve, full protective rim, side-mounted chimney and cover tarp are all standard features. One year complete warranty. Made in USA. (PRO-S) \$3,284.40

> **COMBINATION PRICE** Plucker & Scalder SAVE \$50

# EGG LAYING EQUIPMENT























9





12





#### **ROLL-AWAY NEST**

Hens lay their eggs onto a sturdy wire tray, the eggs then rollaway to a covered compartment. Eggs stay clean and the hens cannot eat or break them. Suitable for all breeds.

- Wooden 4 Section Front Rollaway. (WFR-4) \$237.90
- Wooden 10 Section Front Rollaway. (WFR-10) \$475.80
- 6 Section Plastic Nest, unassembled (P-6HN) \$358.10 10 Section Metal Rollaway Nest, unassembled, not shown (MRF-10-RAW) \$715.10

#### 'Seven Oaks' EGG WASH

A chlorinated egg washing compound designed for cleaning eggs in all types of water conditions.

500 g. Non-Foaming egg wash. (S-1-500) \$9.90 5 kg. Non-Foaming egg wash. (S-1-5) \$46.90 10 kg. Non-Foaming egg wash. (S-1-10) \$82.60 20 kg. bag Non-Foaming egg wash. (S-1-20) \$115.20

## **EGG BRUSH CLEANER**

Fitted with soft foam rubber cushion, removable so that you can replace the sandpaper as required.

Egg brush cleaner, complete, (MAK-100) each \$8.10 Egg brush band refill, (MAJ-110) each \$4.40

#### **NEST EGGS**

White plastic eggs - same shade as white eggs. Lures hen to nest and reduces floor eggs. (PE-2) per dozen \$9.60

#### 7 EGG BOX

15 Dozen, plain no print. (EB-15) \$2.30

#### THIRTY EGG FLAT

140 per bundle, fits all size chicken egg. (EF-30XL) \$36.50

#### **CHICKEN EGG SCALE**

A handy scale for grading your eggs. (CES) **\$61.40** 

10 ONE DOZEN EGG CARTON - fits all size chicken egg. Styrofoam Bundle 200/bnd. (EC-12) \$95.60 Pulp Egg Carton 250/bnd. (ECP-12A) \$95.20

#### 11 **EGG BASKET**

Gather the eggs into the basket and place it directly into the wash water. Using 1 tablespoon of egg soap, run your fingers under the eggs to allow the water to circulate. Wash only the amount of eggs that you can get clean in 3 minutes. Do not over fill (just over middle) your basket to avoid breakage of eggs. (2015) \$34.50

# 12 TURBO EGG WASHER

Washes 10 to 12 dozen eggs in 3 to 5 minutes. Just gather eggs in plastic coated basket and place basket in a tub filled with water & detergent, & connect to air compressor with minimum output of 3 CFM. Compressor not included. Egg washer with basket, heated tub (REW-15TB) \$515.00

## **MISCELLANEOUS**



**LEG BANDS**: 50 per pack

Plastic 5/16" Pigeon. (2105) \$12.00 Plastic 7/16" Bantam. (2107) \$12.50 Plastic 9/16" Leghorn. (2109) \$12.50 Plastic 11/16" Heavy Breed. (2111) \$13.00 Plastic 3/4" Ducks. (2112) \$14.00 Plastic 7/8" Turkey Hens/Geese. (2114) \$15.00 Plastic 1" Turkey Toms. (2116) \$16.00

NUMBERED BANDETTES - in packages of 25. (Call for availability)



#### **FOUNT BASE HEATER:**

Set your waterer on this base to eliminate frozen water problems. Thermostatically controlled to keep your water at 50°F. This low power heater is not recommended for outside use in extreme cold. Keep in the chicken coop. Do not use with plastic. (D-112) **\$117.00** 



#### STOP PICK

Help stop cannibalism by smearing Stop Pick on injured birds plus about 10% of flock. It is distasteful to birds and they stop picking. (SP-170) 170ML each \$19.40

# Do not use on open wounds!

Contains Cayenne Pepper.

Petroleum Jelly is recommended for open wounds; check your light, feed and temperature for the cause of the picking.

#### **CHAMPION POULTRY CRATES**

Rugged stackable crates will stand up to years of use. Holds approximately 20 leghorns, 10-12 broilers. 38"x22.5"x10" ships unassembled for economical shipping!


(CRATES-WQ)

1-5 pieces, each \$80.60 6 or more, each \$72.50



# **FLY RELIEF DISPOSABLE BAG**

Attract and kill flies safely. Special attractants work wonders without the use of insecticides making this product an environmentally safe control. This 1 gallon trap comes with an attractant inside. (GFRT) \$16.00



#### **FOOT BATH:**

24"x32" Rubber Finger Mat. Holds approx. 2 litres disinfectant. Easy to clean. (FBS) \$144.10



#### **COOL LITE EGG CANDLER**

Has five foot electric cord. Easy to move over eggs for long periods. Eggs need not be handled. (9046) \$25.50



# **COMMEMORATIVE COASTERS**

just \$4.00 each or 6 for \$22 (plus shipping) while supplies last



# CHICKEN LEG CATCHER

Catches chickens quietly without danger or exciting hens. Sure catch - holds leg tight with loop hook. Comes in handy for pulling down branches when picking fruit. Over size charges apply to mail. (635) \$10.85



# **HOVABATOR INCUBATORS**



#### **HOVA-BATOR INCUBATORS**

Extremely reliable and easy to use! Simply plug it in, add water and eggs, and enjoy consistently great hatches. Each model comes with a plastic, easy to maintain liner. Turners are available to hold 41 large chicken eggs, 16 goose eggs or 120 quail eggs. This is a must for any bird enthusiast.

#### **INCUBATOR MODELS:**

Electronic Incubator. (1588) \$263.00

12v Circulating Air Incubator with 2 small windows. (2365) \$166.90 110v Window Top Turbofan circulating air incubator. (1583) \$180.70

#### **TURNER MODELS:**

Auto Egg Turner 41 chicken, 120 quail eggs. (1610) comes with universal and quail racks \$85.30

Auto Egg Turner 41 chicken eggs. (1611) universal racks \$69.00 Auto Egg Turner 12-16 goose eggs. (1614) \$69.00

#### **REPLACEMENT PARTS FOR HOVABATORS:**

Turner Motor (1655) \$47.00

Thermostat Microswitch (3006) \$16.70

Thermostat Switch with Wafer (3122) \$40.90

Wafer with Adjustment Screw & Bracket (3007) \$18.10

Plastic Thermometer (1825) \$9.10

Pilot Light (3017) \$9.80

Turbo Fan Complete (2364) \$59.30 Plastic Grid Floor (1649) **\$13.00** 

Power Failure Alarm (8380) \$36.60

Visit www.gqfmfg.com for more details

Replacement Turner Racks - Set of 6 Quail (1686) **\$23.70** Universal (1696) \$23.70

Hovabator Incubators are highly reliable for an economical incubator, with a proven track record. Loosing one set of eggs would more than offset the cost of buying cheaper similar incubators.

# SPORTSMAN INCUBATOR / HATCHER



The 1502 SPORTSMAN incubator offers an accurate digital thermostat with LCD display of Temperature and Humidity. An on-board computer monitors systems and environment every second to keep itself updated and to share this data with you. Electronic egg turning control, audio/visual indicators and a standard easy view door highlight a number of standard features. This is a complete incubator and hatcher. In addition to having three automatically turned racks, it has a hatching tray in the bottom of the incubator. (1502E) \$1,503.00



The 1550 HATCHER is designed to allow for the best hatching conditions. Unlike setting incubators, hatchers usually operate at slightly different temperature and humidity settings to obtain optimum hatch. It can be used to set eggs, but each egg will have to be turned by hand. For small chicks such as quail, each hatching tray comes with a tray cover except for the bottom drawer. An on-board computer monitors systems and the TOOLS TO HELP YOU MONITOR YOUR HUMIDITY environment every second to keep itself updated and to share this data with you. Dial Hygrometer (3018) \$45.50 (1550E) **\$1,409.80** 

#### **ACCESSORIES:**

Auto Humidity Kit for Sportsman. (3030) \$87.60 Pheasant Egg Rack, set of 6. (0245) \$91.10 Universal Egg Rack, set of 6. (0246) \$113.20 X-Large Egg Rack, set of 3. (0248) **\$96.60** Quail Racks, set of 6 (0243) \$93.30

#### REPLACEMENT PARTS FOR THE SPORTSMAN:

Turner Motor. (3022) \$117.40 Thermostat Switch, complete with wafer. (3122) \$40.90 Electronic Thermostat. (3255) \$156.40 Turner Timer & Switch, excluding bracket. (3023) \$56.10 Pilot Light. (3017) \$9.80 Fan Motor. (3012) \$132.60 Wicks, set of 2 for Dial Hygrometer. (3020S) \$4.40 Toggle Switch. (3025) \$17.30

Fan Blade. (3016) \$17.95

Egg Turner Complete. (3021) \$282.40





Digital hygrometer thermometer (3520) \$39.60

# **BOOKS FOR EVERYONE**

#### STOREY'S PUBLICATIONS:

Illustrated Guide to Poultry Breeds (BPB) \$34.95 Guide to Raising Dairy Goats (BRRDG) \$34.95

Guide to Raising Ducks (BRHDF) \$26.95

Guide to Raising Pigs (BRGRP) \$34.95

Guide to Raising Chickens (BRRC) \$34.95

Guide to Raising Poultry (BRPMW) \$27.95 Guide to Raising Chickens (BRRC) \$34.95

Guide to Raising Llamas (BRRL) \$29.95

Guide to Raising Rabbits (BRRMW) \$34.95

Guide to Raising Sheep (BRSP) \$34.95

Guide to Raising Turkeys (BRYOT) \$27.95 Guide to Better Hatching (BGBH) \$16.00

Exhibiting Poultry for Pleasure (BEP) \$19.45

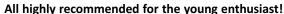
Pocketful of Poultry (BPP) - out of print \$14.95

Chickens for the Backyard Homesteader (BCYB) \$16.95

The Chicken Health Book (BCHHB) \$34.95 Reinventing Chicken Coops (BRCC) \$26.95

Chick Embryo Development (COBB) \$5.00

Your Puppy & Your Horse (YRPONY) On Sale \$10.95 while supplies



American Standard of Perfection (softcover) (B&W) \$23.75 Anyone Can Build A Whizbang Chicken Scalder (BWSPB) \$31.50 Anyone Can Build A Tub-Style Mechanical Chicken Plucker (BWPPB) **\$31.50** 

Raising Amazing Chicks(the first 7 days (BRAC) \$24.99





































Opens and closes using the timer and/or light sensor.

Configurable fail-safe timer for light sensor – closes door at the set time even if it is still light.

Easily adjustable light (LUX) sensitivity when using the light sensor.

Manually open & close with the simple press of the button.

Fully featured LCD display for ease of use.

Powered by 4 x AA batteries (included) or electric powered via USB (cables not included).

Door closed indicator visible up to 100 metres away.

All in one design, Long Battery life with low battery warning.

Low maintenancé.

No complicated wiring or cabling. No minimum or maximum door heights. 4kg/8lb door lifting capability.

Made in UK.

You can build your own door assembly or purchase with an aluminum door kit (Classic or Self Locking).

1	(CG-EXTREME)	Classic Combi Extreme (CG-COMBI-XCD)	(CG-COMBI-XSLD)
	\$272.31	\$334.81	\$352.67

Note: Prices valid while quantities last.

#### **OUR GUARANTEE!**

- 1. Shipping date requested is only approximate. Actual shipping date will be listed on your order confirmation, unless otherwise notified. Please arrange to pick up your chicks immediately upon arrival.
- 2. We guarantee 100% live arrival at the destination site (excluding extras) provided shipment is checked when received. If there are any dead notify us or our agent immediately.
- 3. We guarantee 85% accuracy on all our sexed orders. Any sexing errors in chicks should be reported as soon as sex can be accurately determined. (approx. 8 weeks old).
- 4. We guarantee that all champion chicks are produced from eggs supplied by strong, healthy, government registered breeding flocks. Poultry can still carry germs and pass them to their chicks.
- 5. We cannot assume responsibility for any disease outbreaks after the chicks leave our premises.
- 6. While we exercise every precaution in filling orders, we cannot for any reason whatsoever, be responsible to any greater extent than the invoice value of the chicks in question. We will not be liable for any consequential or incidental damages.
- 7. Orders shared between customers do not qualify for our guarantee. Any guarantee we offer becomes null and void.
- 8. All orders are accepted subject to strikes, floods, disease outbreaks, acts of God, or delays beyond our control.
- 9. All sales are F.O.B. Westlock



# **2023 PRICE LIST**

# **CHICKS AND POULTS**

Breeds	Per chick	1-24	25-49	50-99	100+	MAR	coc	ВТ	Quantity	Cost
	unsexed	\$ 4.30	\$ 3.30	\$ 3.15	\$ 3.05					
Millers Cornish Rock Giants	pullets	\$ 4.90	\$ 3.90	\$ 3.75	\$ 3.65					
	cockerals	\$ 4.60	\$ 3.60	\$ 3.45	\$ 3.35					
Millers Western Rustic	unsexed	\$ 6.10	\$ 5.10	\$ 4.95	\$ 4.85					
	unsexed	\$ 3.80	\$ 2.80	\$ 2.65	\$ 2.55					
Millers White Leghorn	pullets	\$ 5.33	\$ 4.33	\$ 4.18	\$ 4.08		R COC BT Qua			
	cockerals	\$ 2.39	\$ 1.39	\$ 1.24	\$ 1.14					
	unsexed	\$ 4.46	\$ 3.46	\$ 3.31	\$ 3.21					
Miller Brown Leghorns	pullets	\$ 5.58	\$ 4.58	\$ 4.43	\$ 4.33					
	cockerals	\$ 3.46	\$ 2.46	\$ 2.31	\$ 2.21					
Dawed Dade Dhada Island Dad O	unsexed	\$ 5.52	\$ 4.52	\$ 4.37	\$ 4.27					
Barred Rock, Rhode Island Red, & Columbian Rock	pullets	\$ 6.98	\$ 5.98	\$ 5.83	\$ 5.73					
Columbian Rock	cockerals	\$ 4.17	\$ 3.17	\$ 3.02	\$ 2.92					
	unsexed	\$ 4.76	\$ 3.76	\$ 3.61	\$ 3.51					
Red Rock Cross & Red Sussex Cross	pullets	\$ 5.98	\$ 4.98	\$ 4.83	\$ 4.73					
	cockerals	\$ 3.66	\$ 2.66	\$ 2.51	\$ 2.41					
	unsexed	n/a	\$ 3.36	\$ 3.21	\$ 3.11					
Dual-purpose assortment	pullets	n/a	\$ 4.58	\$ 4.43	\$ 4.33					
	cockerals	n/a	\$ 2.26	\$ 2.11	\$ 2.01					

Turkeys	1-9	10-24	25-49	50-99	100+	MAR	coc	ВТ	Quantity	Cost
Millers Heavy White Turkeys	\$ 11.79	\$ 8.79	\$ 8.29	\$ 8.04	\$ 7.84	N/A				
Orlopp Bronze Turkeys	\$ 15.78	\$ 12.78	\$ 12.18	\$ 11.93	\$ 11.73	N/A				

Services	Minimum Charge	Cost/chick		Cost			
Mareks Vaccination	\$22.00	\$0.22					
Coccidiosis Vaccination	\$22.00	\$0.22	Brooding is only available for chicks that will be picked up at the				
Brooding (price/chick/day)	\$22.00	\$0.22	Hatchery. We are unable to ship				
Beak Treatment	\$25.00	\$0.25	started birds. Maximum 10 days.				
Shipping: (see requirements below)	\$40.00	\$0.40	Started Brids: Maximum 10 days.				
Half Price Brooder Thermometer	Available with chick purchase for \$6.00 (Limit 1 per order)						
GST/HST/PST	Taxes will be added as applicable						

#### All orders F.O.B. Westlock. Brooded birds pick up at 9420 109 Street, Westlock AB T7P 2R4

Shipping by mail works! Live baby chicks can be shipped most economically via parcel post to almost every point in Alberta and parts of B.C., Saskatchewan & some of Manitoba. We are sorry, due to shipping regulations we CANNOT SHIP BROODED BIRDS. For SHIPPING BY AIR charges will be actual cost plus \$25 for handling. Minimum 25 chicks, (20 poults) for shipping.

Additional charges may apply if a confirmed order is changed or cancelled.

100% LIVE ARRIVAL GUARANTEED - ALWAYS. Please see our guarantee on Page 21 and disclaimer below.

#### \*\*IMPORTANT\*\*

We warrant that the poultry described in the order will be in good condition, so far as can reasonably be determined, at the time of delivery by us. Established flock control, egg selection, production, and handling methods (including established sanitary and disease control standards) generally accepted in the industry, are in place. It is understood, agreed and considered reasonable that THERE ARE NO WARRANTIES, EXPRESSED OR IMPLIED, WITH RESPECT TO THE POULTRY OTHER THAN THOSE SPECIFICALLY STATED IN THIS AGREEMENT, AND SELLER SPECIFICALLY DISCLAIMS ANY WARRANT OF MERCHANTABILITY OR FITNESS OF THE POULTRY.

The seller's liability for any reason whatsoever shall be limited to the amount paid for the goods or services claimed to be defective, and that in no event shall Seller be held liable for any consequential or incidental damages. By acceptance of the poultry, the Buyer acknowledges that the limitations and disclaimers herein set forth are conditions of the sale, and constitute the entire agreement between the parties regarding warranty or other liabilities and the remedy therefore. The purchaser or agent is required to examine the birds and must report any mortalities or other problems to the shipping company prior to leaving the point of pickup.







Box 5669 - Westlock - Alberta - T7P 2P6 Phone (780) 349-6636 • Fax (780) 349-6691 TF 1-877-344-2442 www.millerhatcheries.com

ship	
pick up	

Name				Ship	Ship to address if different or agent of choice									
Address														
						Phone number:								
Province : Postal Code:					Alternate phone number:									
E-mail:					Requested order ship date:									
<b>-</b>			SEX			SEK	VICES							
QTY	BREED OR DESCRIPTION	PUL	сох	UN	MAR	coc	BEAK TRIM	PRICE	TOTA	١L				
	cidiosis/Beak Treatment				Į.	Į.								
Minimum \$22 for Mareks; \$25 Beak Treatment: \$22 for Coccidiosis vaccine 100+chicks: 22c/25c/22c per bird each service respectively							SPECIAL SERVICES.							
Shipping \$40 minimum; over 100: 40c per chick . Agent orders shipping price may							SHIPPING.							
	NOTE: 5% G.S.T APPLIES TO POSTA	AL CHARGE	S, SUPI	PLIES	& SERV	ICES C	NLY.							
G.S.T.														
If breed is not available, my second choice is:														
VISA/MC/PO/CHEQUE.														
EXPIRY DATE CVC					Full F	ayment	Due 7 working days prior to shipping							
	VERY IMPORTANT ORDE													

If ordering through an agent please place your order directly with the agent- print or write your order clearly with your name, address, postal code and telephone number. You will receive a confirmation within a few days of us receiving your order. If there is no agent in your area, we are still able to supply you with your poultry requirements. You may order directly from us.

SPECIFY DATE on which you desire delivery. If we cannot ship on the date you specify, we will book for the closest date available and advise you at once. Please try to place your orders a minimum of 4 weeks in advance.

INDICATE SECOND CHOICE -- Please specify your second choice of breed (if any) in space provided on the order forms. Substitution will not be made unless absolutely necessary.

TERMS -- Pay in full with order. We accept VISA and Mastercard. When ordering through an agent, please pay agent directly for your order. Where there is no agent, order must be paid in full at least 7 working days before shipping date. Pickup and brood orders included.

Although we make every effort to have our birds in stock, at times some breeds will not hatch as expected. If we do not have enough of a particular breed, may we substitute a breed of equal or greater value? If you select "No", your order may be delayed or may ship without the birds of which we are short. If we do ship without those birds, we will refund the cost of those birds and may need to add filler birds to meet the minimum shipping requirements. Yes

# **PARCEL POST SERVICE**

DAY OLD LIVE CHICKS CAN BE SHIPPED VIA PARCEL POST TO ALMOST EVERY POINT IN ALBERTA, B.C., SASKATCHEWAN & SELECT LOCATIONS IN MANITOBA. WE GUARANTEE 100% LIVE ARRIVAL. THE COST IS VERY REASONABLE AT \$40.00 PER 100. MINIMUM CHARGE OF \$40.00 IN MOST CASES. PLUS 5% G.S.T

**AIR FREIGHT - COST PLUS \$25** 



# **DEALERS**

#### **ALBERTA**

#### **CORNERSTONE CO-OP HOME & AGRO**

1302-10 St. Wainwright, AB T9W 1K5 Phone (780) 842-4181

#### **PEMBINA WEST** CO-OP LTD

4903-49 St. Barrhead, AB T7N 1A1 Phone (780) 674-2201

#### **BRITISH COLUMBIA**

100 MILE FEED & RANCH SUPPLY

370 Exeter Rd 100 Mile House, BC V0K 2E0 Phone (250) 395-2408

#### LILLOOET BUILDERS WORLD LTD.

129 Moran Place Lillooet, BC V0K 1V0 Phone (250) 256-4141

#### **PURITY FEED FARM & GARDEN CENTRE**

471 Okanagan Way Kamloops, BC V2H 1G7 Phone (250) 372-2233

#### **COWLEY CO-OP**

420 - 3 Avenue Cowley, AB TOK OPO Phone (403) 628-3763

## ALBERTA All Locations

UNITED FARMERS OF

## BARRIERE COUNTRY **FEEDS**

4550 Barriere Town Rd Barriere, BC V0E 1E0 Phone (250) 672-5256

#### **NECHAKO VALLEY FEEDS LTD**

346 1st St West (Hwy16 E), Vanderhoof, BC V0J 3A0 Phone (250) 567-4400

#### **PURITY FEED FARM & GARDEN CENTRE**

1690 Voght Street Merritt, BC V1K 1B8 Phone (250) 378-4432

#### **EVERGREEN CO-OP**

4625-51 St. Rimbey, AB T0C 2J0 Phone (403) 843-2258

#### WESTVIEW CO-OP 555 Hwy. 10 East

Drumheller, AB TOJ OYO Phone (403) 823-5555

#### **BOUCHIE LAKE COUNTRY STORE**

2338 Bonny Road Quesnel, BC V2J 7G6 (250) 249-0228

#### PEACE RIVER BUILDING PRODUCTS

9511-85 Ave. Fort St. John, BC V1J 6M5 Phone (250) 785-2116

#### TOP CROP GARDEN **FARM & PET**

2101 Cranbrook Street N Cranbrook, BC V1C 5M6 Phone (250) 489-4555

# **EVERGREEN CO-OP**

4323-45 St. Rocky Mountain House, AB T4T 1A1 Phone (403) 845-2844

# **BULKLEY VALLEY**

2920 Hamblin Frontage Rd. Houston, BC V0J 1Z0 Phone (250) 845-7606

**CRESTON HOME** 

HARDWARE BLDG.

CENTRE

1608 N.W. Blvd.

Creston, BC

V0B 1G0

(250) 428-9388

#### PEAVEY MART STORES -

All Locations

#### PET BARN LTD.

9919 Jubilee Rd. W Summerland, BC V0H 1Z0 Phone (250) 494-3063

# **YUKON**

#### C & D FEEDS

131 Copper Rd. Whitehorse, YT Y1A 2Z7 Phone (867) 633-4620

#### THE FEED STORE **PET JUNCTION**

9006 Quartz Road Whitehorse, YT Y1A 2Z5 Phone (867) 633-4076

# **PEAVEY MART STORES**

All Locations

5107 50St Peers, AB T0E 1W0

#### PEERS FARM & FEED LTD.

Phone (780) 693-0121



Miller Hatcheries TF 1-877-344-2442 Seven Oaks Distributing TF 1-800-661-6991 Box 5669, Westlock, Alberta T7P 2P6 Or Phone 780-349-6636 Fax 780-349-6691

**ORDER** WITH CONFIDENCE 1917-2023